

## 1000 Series Severe Service Valves

For ratings ANSI 150 - 4500 DIN/BS4504 PN 10 - 420



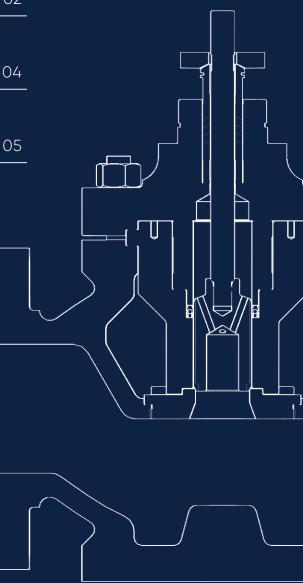
It all flows from expertise.

 $\left( \right)$ 

Engineering Excellence

# Contents

Introduction	01
Engineering data	02
Flow Coefficients Cv	04
Dimensions	05





# 10000 SERIES

The Severn 1000 Series Severe Service Control Valve benefits from more than five decades of experience in providing cost effective and easily maintained valves for applications found through the process, power, oil and gas industries. The simple design provides rugged reliability and is based upon a cast top entry style body in a range of material options. The 1000 Series Valve is available with a screwed seat though to advanced multi stage trim options.

### Engineering data

#### Design features


- ${igodot}$  Smooth profile cast globe body construction
- 𝞯 Wide range of trim options available
- Robust parts for trouble free service and low cost of ownership
- Valve body proportioned to stand high pipe stresses without distortion
- Inherently characterised trims available in linear, equal percentage or semi-throttle
- Solution Both balanced and unbalanced trim designs available with soft seat insert option

#### Benefits

- Top-entry servicing with immediate access to plug and seat
- ${igodot}$  Reduced inspection and maintenance costs
- ${igodot}$  Trims compact and easy to install
- Second text the second second
- **O** Reduces potential erosion and noise problems
- Reliable leakage performance, bubble tight shut off available
- High interchangeability between sizes and other products
- ${igodot}$  Low actuating forces required with balanced trim styles

#### Quality engineered

- Ø Rigorously proven on−site performance
- 𝗭 Manufactured to ISO 9001 requirements



## Engineering data

#### General

The Series 1000 range of screwed-in seat cast integral, spring opposed diaphragm actuated valves, was developed to provide a low cost, reliable and easily maintained control valve capable of working in rigorous environments. Single stage balanced and unbalanced trims provide entry level trim options before progressing to the Severn Series 5000 range of multi-cage and multi-labyrinth low noise trims.

#### End connection sizes/types

1/2in (12mm) – 36in (900mm). Integral or Separable Flanges, Screwed, Butt or Socket weld ends. For other styles please contact us.

#### **Design standards**

ANSI B16.34 ANSI/ISA S75.03 1984

**Valve body ratings** ASME 150 - 4500 EN 1092 PN 10 to PN 420

#### **Body configurations**

Cast globe.

#### Body face to face dimensions

ANSI/ISA 75.08 up to 10in and class 600. 12in and above as per Severn standard. custom F-F available on request.

#### **Bonnet styles**

Standard and Normalising.

#### Standard valve packing and fugitive emissions

PTFE Chevrons PTFE Braided Rope Die Formed Graphite Graphite Braided Rope ISO 15848-1 & ISO 15848-2 compliant

#### **Trim options**

Single and multi stage pressure reducing trims. High capacity screwed in seat / Contoured trims. Single and multi cage pressure reducing trims. Multi labyrinth velocity controlling trims. A wide range of application specific trims are available on request.

#### Trim style

Microspline, Contoured, Contoured Soft Faced, Ported and Cage Balanced and Non Balanced.

#### **Trim materials**

A wide range of standard materials are available for both the valve pressure containing parts and trim, including carbon and stainless steel, duplex/super duplex and high nickel alloys. Stellite, and other hard facings/coatings are available. We also provide a range of tungsten carbide and ceramic material options for severe service trims. For further details on materials please contact us.

#### Inherent trim flow/lift characteristics:

Equal %, Linear, Quick-Opening, Modified Equal % (Microspline only).

#### Trim seat leakage class

FCI 70-2 - Up to Class VI ISO 60534-4 - Up to to Class VI.

Class III (Metal to Metal Contoured and Metal to Metal Balanced cage with Metal Rings).

Class IV (Metal to Metal Contoured and Metal to Metal Balanced Cage with Lipseal).

Class V (Non Balanced only with Special lapped Contoured or with PTFE Seat Faces). Class VI (Non Balanced with PTFE Seat Faces).

#### Body/bonnet gasket sealing

Teflon Spiral Wound Graphite /304 SS Graphite /316stst Spiral Wound Graphite /inconel 625 Spiral Wound

#### Actuation

We offer a wide range of actuators including the P-Series Linear spring opposed pneumatic cylinders and W-Series diaphragm-spring pneumatic actuators. In addition electric, hydraulic, spring and diaphragm electro hydraulic actuators and manually operated versions are available.

#### Instrumentation options

Pneumatic, I/P and Digital Smart Positioners. Air Filter Regulators, Volume Boosters, Position Transmitters, Lock-up Solenoid Valves.

#### Sizing/velocity/noise calculations

Full procedures in accordance with International Standards are detailed in the Severn Technical Manual.

## Flow Coefficients Cv

#### Table 1 Cv Values for Microspline Trim – Valve Sizes 1" (25mm) Valve Stroke 1 1/8" (28mm)

Trim No	Modified	00	ο	1	2	3	4	5	6
Trim Cv	Equal %	3	1.5	0.75	0.45	0.3	0.2	0.13	0.075
Trim No	7	8	9	10	11	12	13	14	15
Trim Cv	0.045	0.03	0.02	0.013	0.0075	0.0045	0.003	0.002	0.0013

#### Table 2 Cv Values for Standard Trim Sizes 1" (25mm) to 10" (250mm)

Valve Size in (mm)	Valve Stroke in (mm)	Trim Size in	Contour Profile Linear/E%	Contour Profile Q/Open	Ported Cage PC1 Linear /E%	Single Cage 1CC Equal%	Single Cage 1CC Linear	
1 (25)	1 1/8 (28)	1/16 1/8 3/16 1/4 3/8 1/2 3/4 1	0.4 0.63 1.2 2 3.2 5 8 13.5*	0.4 0.63 1.2 2 3.2 5 8 13.5*		- - 2 3.2 5 8 -	- - 2 3.2 5 8 -	
1 1/2 (40)	1 1/8 (28)	1.1/2 1.1/4 1 3/4	28 21 13.5 8	37 23 13.5 8	28 21 13.5 8	- 23 15 8	- 23 15 8	
2 (50)	1 1/8 (28)	2 1 1/2 1 1/4 1	50 28 21 13.5	55 37 23 13.5	50 28 21 13.5	- 35 23 15	- 35 23 15	
3 (80)	1 1/2 (38)	3 2 1/2 2 1 1/2	120 85 50 28	130 92 55 37	92 85 55 50		- 92 55 35	
4 (100)	1 1/2 (38)	4 3 1/2 3 2 1/2 2	185 - 120 85 50	215 - 130 92 55	170 - 105 85 50	170 145 130 92 55	170 145 130 92 55	
6 (150)	2 1/4 (57)	6 5 4 3 1/2 3	440 325 185 - 120	470 335 215 - 130	375 300 185 - 120	380 320 235 170 130	380 320 235 170 130	
8 (220)	2 1/4 (57)	8 6 5 4	620 440 325 185	740 470 335 215	550 420 300 185	- 460 360 235	- 460 360 235	
10 (250)	3 1/4 (89)	10 9 8 6	930 - 620 440	1140 - 740 470	930 - 620 420	- 790 680 480	- 890 740 480	

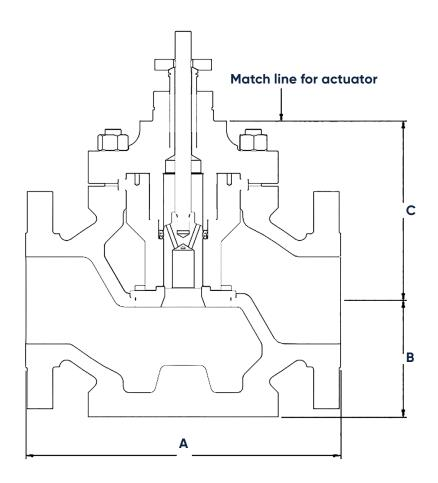
Note\* 1" (25mm) Valve trim with soft seat faced plug max cv is 11.

## Dimensions

А	Valve face to face B			С	Bonnet	heights	D	E	F	Nett w	eight *lbs	s (kg)
Valve Size in (mm)	А	В	с	Stem up	S	E	в	Valve body	Valve Travel	Ansi 150	Ansi 300	Ansi 600
1	7 1/4	7 3/4	8 1/4	4 5/8	5 1/2	8 3/4	12 3/4	2 5/8	1 1/8	28	32	45
(25)	(184)	(197)	(210)	(118)	(140)	(222)	(324)	(67)	(28)	(13)	(15)	(20)
1 1/2	8 3/4	9 1/4	9 7/8	4 5/8	6 1/4	11 1/2	13 7/8	3 1/4	1 1/8	44	49	64
(40)	(222)	(235)	(251)	(118)	(159)	(292)	(353)	(83)	(28)	(20)	(22)	(29)
2	10	10 1/2	11 1/4	4 5/8	6 5/8	11 3/4	14 1/4	3 3/8	1 1/8	66	72	91
(50)	(254)	(267)	(268)	(118)	(168)	(298)	(362)	(86)	(28)	(30)	(33)	(41)
3	11 3/4	12 1/2	13 1/4	5 5/8	8	12 7/8	18 3/8	4 1/4	1 1/2	97	108	140
(80)	(298)	(318)	(337)	(143)	(203)	(327)	(467)	(108)	(40)	(44)	(49)	(63)
4	13 7/8	14 1/2	15 1/2	5 5/8	8 1/8	14	18 3/8	5 3/8	1 1/2	199	214	262
(100)	(352)	(368)	(394)	(143)	(206)	(357)	(467)	(137)	(40)	(90)	(97)	(119)
6	17 3/4	18 5/8	20	7 3/4	10 7/8	15 3/8	26 5/8	6 3/4	2 1/4	353	377	450
(150)	(451)	(473)	(508)	(197)	(276)	(391)	(676)	(172)	(57)	(160)	(171)	(205)
8	21 3/8	22 3/8	24	7 3/4	11 1/2	17 1/8	27	8	2 1/4	610	642	754
(800)	(543)	(568)	(610)	(197)	(292)	(453)	(686)	(203)	(57)	(277)	(292)	(343)
10	26 1/2	27 7/8	29 5/8	9	15 3/8	24 7/8	36 1/4	9 3/8	3 1/2	1032	1111	1323
(250)	(673)	(708)	(752)	(229)	(391)	(632)	(921)	(238)	(89)	(469)	(505)	(601)

#### Table 3. Series 1000 Globe Valve Dimensions – ins (mm)

Note: Weight includes standard bonnet and full size contoured trim.







Engineering Exce**ll**ence Head Office – Brighouse UK Heywoods Industrial Park, Birds Royd Lane, Brighouse, HD6 1NA.

T: +44 (0)845 6070 710 E: sales@severnvalve.com **loucester UK** lympus Park, uedgeley, loucester, GL2 4NR

T: +44 (0)845 223 2040 E: sales@severnvalve.com

#### Chennai India

F96 & F97, SIPCOT Industrial Park, Irrungattukottai, Chennai, Tamilnadu, India - 602 117.

T: +91 44 4710 4200 E: sales@severnvalve.com

#### www.severnvalve.com

Our policy is one of continuous improvement and we reserve the right to modify these specification details without notice.